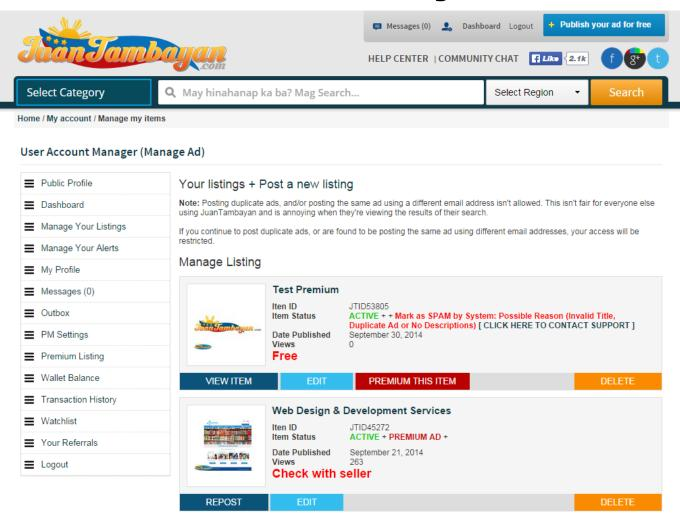
How to premium Ad Guide to Premium Listing:

- 1. Go to Manage Your Listing
- 2. Select the Item you want to Premium and click "Premium this Item"



3. Click "Pay with Paypal" or if you have wallet balance "Use Wallet Balance"

Premium this Item (Processing...)

LISTING DETAIL'S

ITEM ID: JTID53805

DESCRIPTION:

Test

Pay with PayPal or Use Wallet Balance Instant Premium Ad Activation

In order to make premium your ad , it's required to pay a fee . Premium Ad will cost for this category is: $\bf 45.00~PHP$ for 30days

Your current credit is 0.00 PHP



Other Payment Option

SmartMoney Payment Option

SmartMoney Account Number:

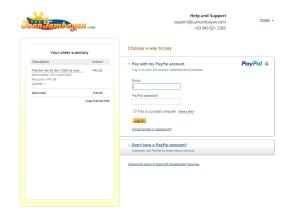
5299 6748 5134 0118

Premium will cost P45.00 per Ad for 30 days.

After you made a payment please send us the JTID or ITEM ID to support@juantambayan.com or text us to 0949-821-2389

How to transfer

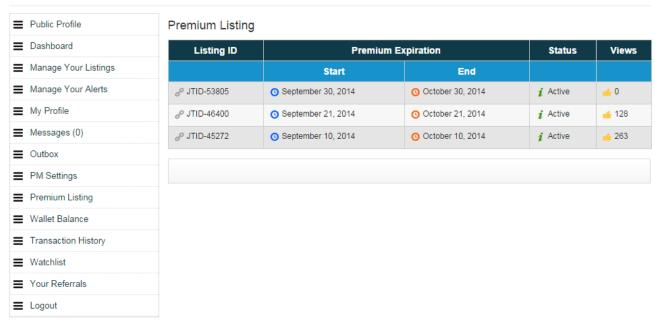
If you are a SMART Money account holder, you can transfer funds to another SMART Money account securely and easily! Please ensure your SMART Money account is linked to your mobile number.



4. Check out process you will be redirected to Paypal.

- 5. **DONE!** your listing will instantly **Activated** after you complete all the process.
- 6.To view your Transaction History and validity of your Premium Listing go to Transaction History

User Account Manager (Premium Listing)



Unique solution ID: #1011

Author: Juan Tambayan Communicty Last update: 2015-04-02 13:51